
MULTIPLE SHUT-OFF MANIFOLD



- K4.3 compact distribution manifold
- Shut-off valves on the individual outlets so there is no need for valves under the basin
- With flush-mounting, serviceable Sandwich box
- The FASTEC® connection is convenient and safe to work with, and does not require maintenance
- The faceplates allow full access to the manifold
- The faceplate Design and finishes are suitable for exposed installation
- TOP-ENTRY® removable shut-off unit with Soft Turn® full-flow anti-jamming balls



Material					
Body	Sandwich Box	Balls	Handle		
Brass CW617	ABS	Silicone	Polyamide		

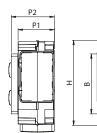
TECHNICAL SPECIFICATIONS

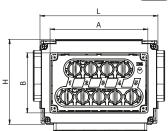
Connections	Working pressure	Temperature	Standard and certification
FASTEC®	PN10 (10 bar)	0°C + 95 °C	DIN EN 13828 - DVGW W570-1

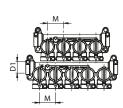
VERSIONS AND CODES

Multiple shut-off manifold for domestic water systems*









DO3 Compatible faceplate

	Code	DN	Outlets	D1	М	L	Н	P1	P2	Α	В	Pack
F	K403DF10100	10	5 + 4	F13	32	234	170	72	85	194	119	5
F	K403DF10200	10	4 + 3	F13	32	234	170	72	85	194	119	5

* Includes: fixing brackets, site protection cover. Does not include: faceplate and fittings.



The shut-off devices USE FASTEC® STORE FITTINGS.

FACEPLATES







Code	Finish	Pack
KPLD0301600	White	5
KPLD0301M00	Polished chrome	1
KPLD0301800	Silver	1
KPLD0301A00	Black	1

FUNCTION AND TECHNOLOGIES

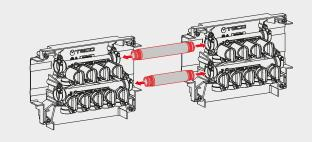




CONNECTION KIT

The FASTEC® kit provides the plumbing connections for 2 manifolds, giving up to 10+8 outlets with individual shut-off valves. The performance of the individual manifold outlets remain almost unaffected.

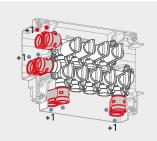
COD. KA00K00007



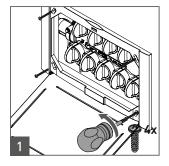
TWIN 1 FITTING

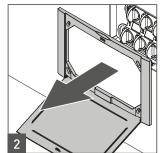
Fastec® Twin fittings make it possible to increase the number of connections. In this way you can simplify complex system solutions.

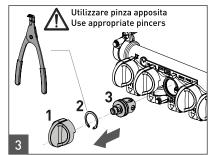
COD. KA00F10001

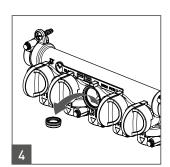


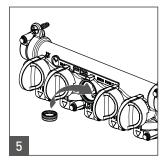
TECO CONTROL - MAINTENANCE

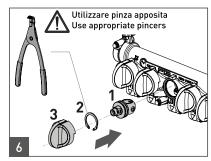


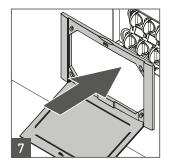


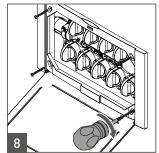




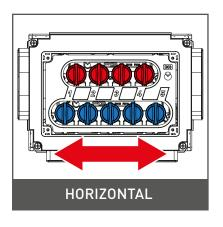


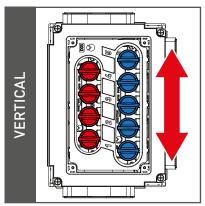






INSTALLATION POSITION



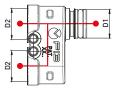


FASTEC ACCESSORIES

TWIN 1 fitting



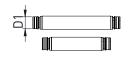
TWIN fitting Fastec® connection



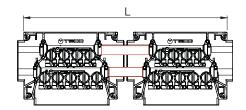
Code	D1	D2	Pack
F KA00F10001	F13M	2xF13F	10

Connection kit





Code		D1	Pack
F	KA00K00007	F13M	5



ACCESSORIES

Maintenance frame





Code	DN	Pack
KRPL0005	250x160x20 mm	1

SPARE PARTS

TECO control kit





Code	DN	Pack
KR00K00002	10	1

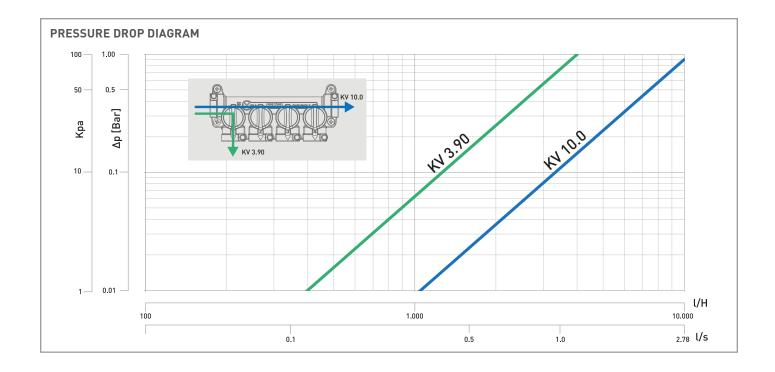
Handle kit





Control handle KIT (2)

Code	Colour	Pack
KA00K40004	BLUE / RED	1



ITEM SPECIFICATIONS

K4.3: Multiple shut-off manifold

Compact pre-assembled distribution manifold kit with 6+5 outlets (K403DF10100) or 4+3 outlets (K403DF10200), brass body with Top Entry removable shut-off valves (5 cold + 4 hot) on each outlet in accordance with the EN 13828 standard, with "soft turn" seals and PPSU full-flow balls. Quick coupling fittings with FASTEC F13 technology and locking pin. Sandwich box housing made of impact-resistant PS, with plaster protection cover. Manually openable faceplate, available in three colours.

Maximum temperature (peak) 95°C.

Maximum working temperature 70°C .

Maximum pressure 10 bar.

